

TI STEM Exchange

Justice-Centered STEM Education

Using the Case of the COVID-19 Pandemic

December 2, 2021 6:00 – 7:30 pm CT



TI STEM Exchange

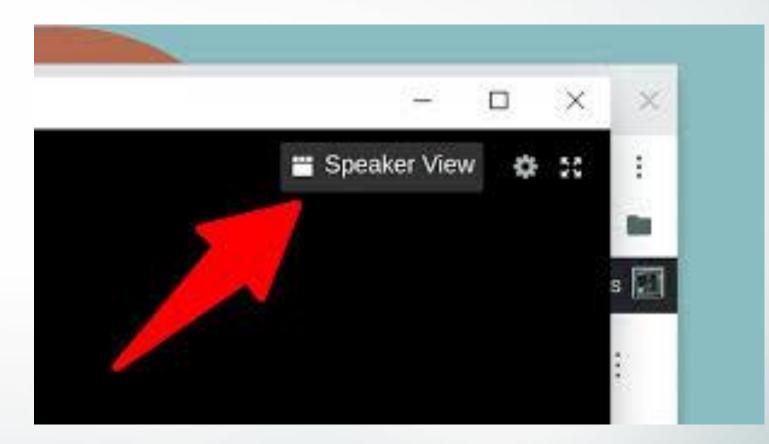






Select speaker view

» In the upper right of your Zoom window, select "Speaker View" to ensure you'll always see the presenter's video.





Tonight's Agenda

STEM and Data Science

- How is data science reflected in math?
- How is data science reflected in science?

Justice-Centered STEM Lessons

- » Consider ways educators can use COVID-19 data as a context to engage students in exploring societal challenges
- » Explore an instructional framework which would allow educators to apply this model in their own settings





MODERATOR

Joleigh Honey

Mathematics Equity Specialist, Utah State Board of Education

Joleigh has 27 years experience as a classroom teacher, academic coach, K-12 mathematics and building administrator and STEM coordinator. Joleigh is the current president of the Association of State Supervisors of Mathematics (ASSM) and is influential in Utah and across the country in promoting equity and increasing inclusive practices in mathematics and STEM.







Source: youcubed Data Science Big Ideas: https://www.youcubed.org/data-big-ideas/





MODERATOR

Michael Heinz

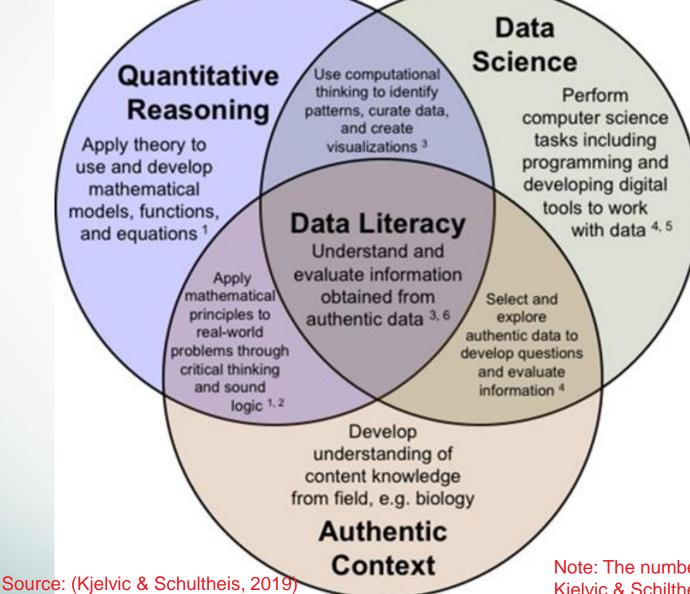
Science Coordinator, New Jersey Department of Education

Michael is a former middle and high school science teacher and the current President of the Council of State Science Supervisors (CSSS). He is deeply involved in the open-source science curriculum development, OpenSciEd, and the Advancing Coherent and Equitable Systems of Science Education (ACESSE) project, promoting equity and coherence in science education.



Overlap Between the Fields of Quantitative Reasoning and Data Science





Kastens, Kim. (2015, May). *Data Use in the Next Generation Science Standards* (revised edition) [White paper]. Waltham, MA: Oceans of Data Institute, Education Development Center, Inc. Retrieved from <u>http://oceansofdata.edc.org/our-work/data-next-generation-science-standards</u>

Kjelvik, M. K., Schultheis, E. H. (2019, 10 May). Getting Messy with Authentic Data: Exploring the Potential of Using Data from Scientific Research to Support Student Data Literacy. CBE—Life Sciences Education. Vol. 18, No. 2. Bethesda, MD. CBE – Life Science Education, Retrieved from https://www.lifescied.org/doi/pdf/10.1187/cbe .18-02-0023

Note: The numbers in the Venn diagram refer to citations included in Kjelvic & Schilthesis, 2019.



Justice-Centered STEM Education

Tonight's Presenters

o





PANELIST

Okhee Lee, Ph.D.

Professor, New York University

Dr. Lee is a professor in the Steinhardt School of Culture, Education, and Human Development at New York University. Her research involves integrating science, language, and computational thinking with a focus on English learners. She was a member of the NGSS writing team and served as leader for the NGSS Diversity and Equity Team.







PANELIST

Todd Campbell, Ph.D.

Department Head and Professor, University of Connecticut

Dr. Campbell is the Department Head of Curriculum and Instruction and a Professor of Science Education in the Neag School of Education. His research focuses on cultivating imaginative and equitable representations of STEM activity. He partners with pre-service and in-service science teachers and leaders to collaboratively focus on supporting student use of modeling as an anchoring epistemic practice to reason about events in the natural world.





Justice-Centered STEM Education

Tracking COVID-19 in the United States A "Daily Do" Playlist





- Propose our instructional framework for justicecentered STEM education to address pressing societal challenges
- Apply the instructional framework to the COVID-19 pandemic

Instructional Framework

Our instructional framework for justice-centered STEM education:

1) addresses pressing societal challenges

2) leverages convergence of multiple STEM subjects, including data science and computer science, to explain such challenges

3) centers on justice in designing solutions



Tracking COVID-19 in the United States - Daily Do Playlist https://www.nsta.org/playlist/tracking-covid-19-united-states

Instructional Framework

Our instructional framework for justice-centered STEM education:


1) addresses pressing societal challenges

 leverages convergence of multiple STEM subjects, including data science and computer science, to explain such challenges

B) centers on justice in designing solutions

Science Instructional Shifts: Contemporary

Our instructional framework for justice-centered STEM education builds on and extends instructional shifts:





Shift 1: Phenomena or problems –

Explaining phenomena or designing solutions to problems

Shift 2: Three-dimensional learning –

Blending science and engineering practices, crosscutting concepts, and disciplinary core ideas

Shift 3: Coherent science learning

progressions – Building science understanding across time

Science Instructional Shifts: Contemporary



Scientists & Teachers

Knowledge of Science Disciplines



Some Students

Contemporary

Students as Scientists and Engineers



Making Sense of Phenomena and Designing Solutions to Problems

All Students

Science Instructional Shifts: Contemporary

Physical Science in Fifth Grade: What happens to our garbage?



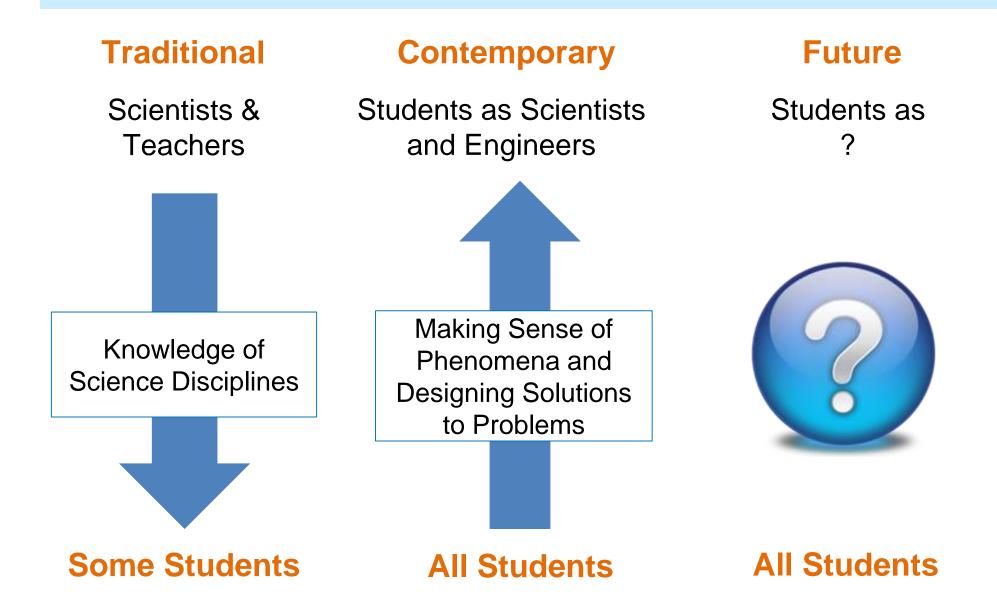




Societal Challenge

"Sanitized" Phenomenon

Science Instructional Shifts: Future



Science Instructional Shifts: Future

Traditional

Contemporary

Future


Scientists & Teachers


Students as Scientists and Engineers

Students as ?



CONTENT AREA





GRADE



STEM Education Needs to Address Pressing Societal Challenges

- 1. What are pressing societal challenges that affect our daily lives?
- 1. How do these pressing societal challenges disproportionally affect minoritized groups?
- 1. How do we design solutions to address these pressing societal challenges?
- 1. What is the role of STEM education?

Instructional Framework

Our instructional framework for justice-centered STEM education:

1) addresses pressing societal challenges

2) leverages convergence of multiple STEM subjects, including data science and computer science, to explain such challenges

centers on justice in designing solutions



Data science enables K-12 students to make sense of pressing societal challenges

Johns Hopkins University Coronavirus Resource Center

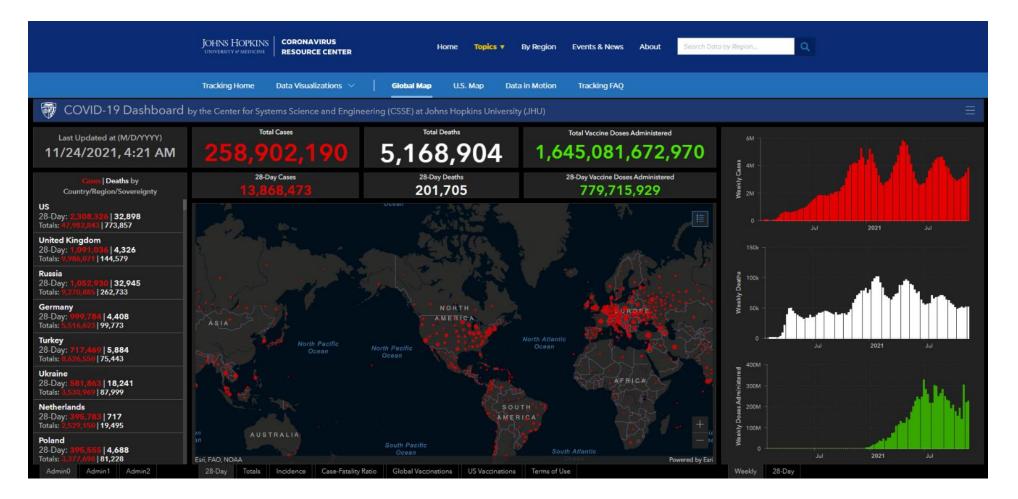
https://coronavirus.jhu.edu/map.html

Our World in Data

Coronavirus Pandemic (COVID-19) https://ourworldindata.org/coronavirus

CDC Guidance

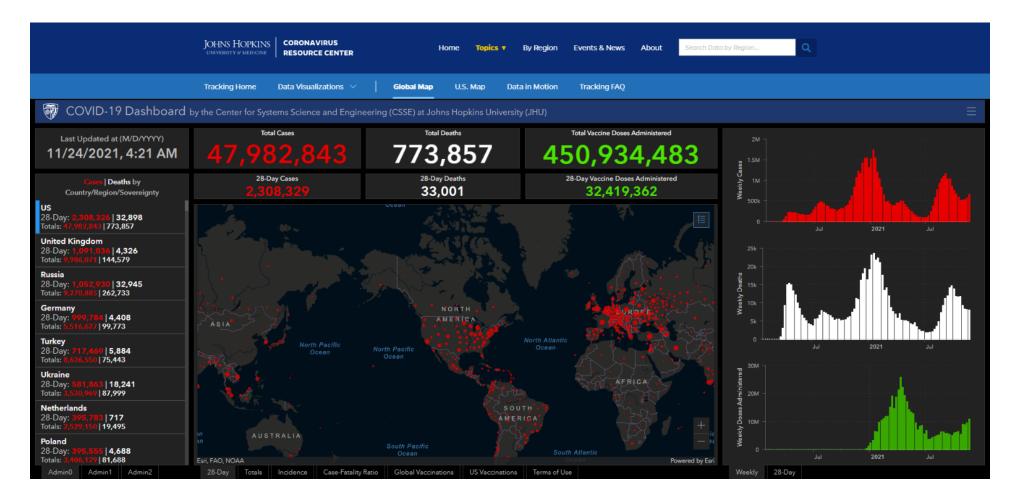
Data Science: Global Data



Johns Hopkins Coronavirus Resource Center

Johns Hopkins University & Medicine <u>Global Map</u>: <u>https://coronavirus.jhu.edu/map.html</u> <u>US Map</u>: <u>https://coronavirus.jhu.edu/us-map</u>

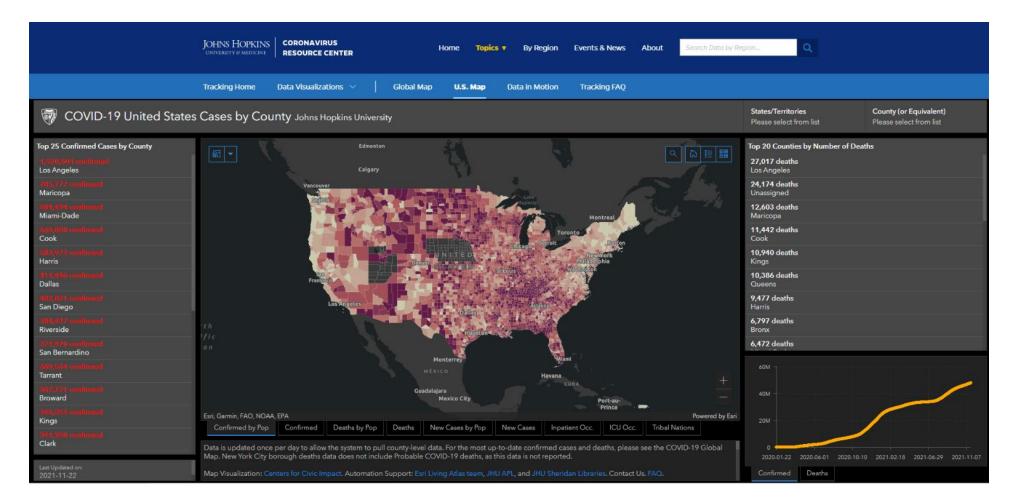
Data Science: Data by Nation – US



Johns Hopkins Coronavirus Resource Center

Johns Hopkins University & Medicine <u>Global Map</u>: <u>https://coronavirus.jhu.edu/map.html</u> <u>US Map</u>: <u>https://coronavirus.jhu.edu/us-map</u>

Data Science: Data by US County



Johns Hopkins Coronavirus Resource Center

Johns Hopkins University & Medicine <u>Global Map</u>: <u>https://coronavirus.jhu.edu/map.html</u> <u>US Map</u>: <u>https://coronavirus.jhu.edu/us-map</u>

Go To The Johns Hopkins University Coronavirus Resource Center

https://coronavirus.jhu.edu/map.html

Interpret the global and national data.

Consider how you could use the data for your teaching.

Enter your thoughts in the chatbox.

Share your thought with the whole group (1-2 volunteers).

CCSS for Mathematics

Mathematical Practices

- 1. Make sense of problems and persevere in solving them
- 2. Reason abstractly and quantitatively
- 3. Construct viable arguments and critique the reasoning of others
- 4. Model with mathematics
- 5. Use appropriate tools strategically
- 6. Attend to precision
- 7. Look for and make use of structure
- 8. Look for and express regularity in repeated reasoning
- (CCSS Math, 2010, pp. 6-8)

Mathematical Concepts

<u>K-5</u>

Counting & Cardinality (K) Operations & Algebraic Thinking Number & Operations Fractions (3) Measurement & Data Geometry

<u>6-8</u>

Ratios & Proportional Relationships Number System Expressions & Equations Functions (8) Geometry Statistics & Probability

<u>9-12</u>

Number & Quantity Algebra Functions Modeling Geometry Statistics & Probability



Science & Engineering Practices

- 1. Ask questions (for science) and define problems (for engineering)
- 2. Develop and use models
- 3. Plan and carry out investigations
- 4. Analyze and interpret data
- 5. Use mathematics and computational thinking
- 6. Construct explanations (for science) and design solutions (for engineering)
- 7. Engage in argument from evidence
- 8. Obtain, evaluate, and communicate information

Framework for K-12 Science Education (National Research Council, 2012)

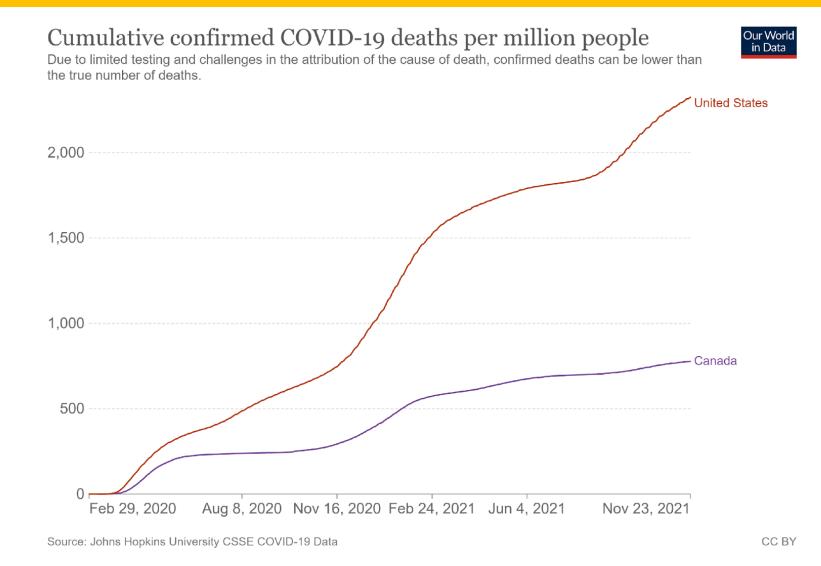
Crosscutting Concepts

- 1. Patterns
- 2. Cause and effect
- 3. Scale, proportion and quantity
- 4. Systems and system models
- 5. Energy and matter
- 6. Structure and function
- 7. Stability and change

Disciplinary Core Ideas

- 1. Physical Sciences
- 2. Life Sciences
- 3. Earth and Space Sciences
- 4. Engineering, Technology and Applications of Science

Data Science: Data by Nation



Our World in Data "Coronavirus Pandemic (COVID-19)," by M. Roser, H. Ritchie, E. Ortiz-Ospina, and J. Hasell, 2021 <u>https://ourworldindata.org/coronavirus</u>

Go to Our World in Data <u>https://ourworldindata.org/coronavirus</u>

- Scroll down to "Deaths" and explore different data representations.
- Consider how you could use the data for your teaching.
- Enter your thoughts in the chatbox.
- Share your thought with the whole group (1-2 volunteers).

Rate ratios compared to White, Ion-Hispanic persons	American Indian or Alaska Native, Non-Hispanic persons	Asian, Non-Hispanic persons	Black or African American, Non-Hispanic persons	Hispanic or Latino persons
Cases ¹	1.8x	0.6x	1.4x	1.7x
Hospitalization ²	4.0x	1.2x	3.7x	4.1x
Death ³	2.6x	1.1x	2.8x	2.8x
Race and	d ethnicity are risk markers for othe are, and exposure to the virus relate	r underlying conditions that affect	health, including socioeconomic st tline, essential, and critical infrastru	atus, access to
Race and	d ethnicity are risk markers for othe are, and exposure to the virus relate	r underlying conditions that affect d to occupation, e.g., among from	health, including socioeconomic st tline, essential, and critical infrastru	atus, access to

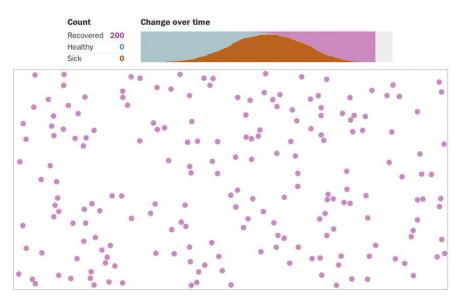
(as of 11/30/2020)

Go to CDC Guidance https://bit.ly/CDCGuidanceTl

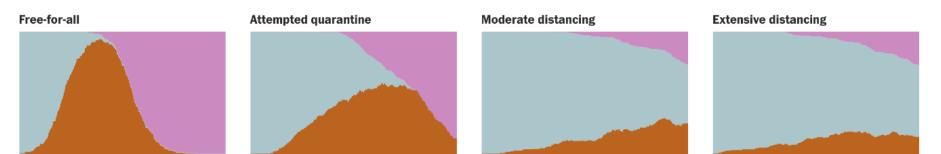
- Interpret the data in the CDC Guidance.
- Consider how you could use the data for your teaching.
- Enter your thoughts in the chatbox.
- Share your thought with the whole group (1-2 volunteers).

Computer Science

Example of Publicly Available Computer Simulations Using COVID-19 Data



December 29, 2020 In the early days of the pandemic, we created a simple simulation demonstrating how social distancing can help slow the spread of the virus. It was translated into 13 languages and became the most-viewed story in the history of *The Post*.



The Washington Post

"Why Outbreaks Like Coronavirus Spread Exponentially, and How to 'Flatten the Curve'" <u>https://www.washingtonpost.com/graphics/2020/world/corona-simulator/</u>

Computer Science

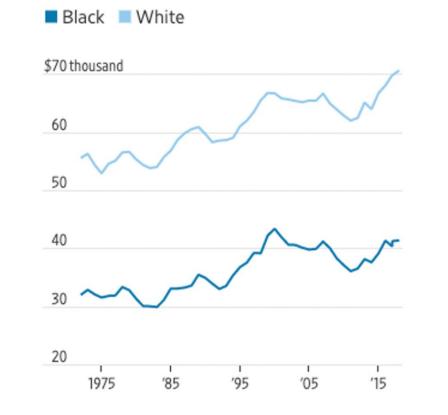
The Washington Post

"Why Outbreaks Like Coronavirus Spread Exponentially, and How to 'Flatten the Curve'" <u>https://www.washingtonpost.com/graphics/2020/world/corona-simulator/</u>

- Consider how the computational models about social distancing relate to CDC Guidance for frontline and essential workers.
- Consider how you could use computational models for your teaching.
- Enter your thoughts in the chatbox.
- Share your thought with the whole group (1-2 volunteers).

Equity and Justice

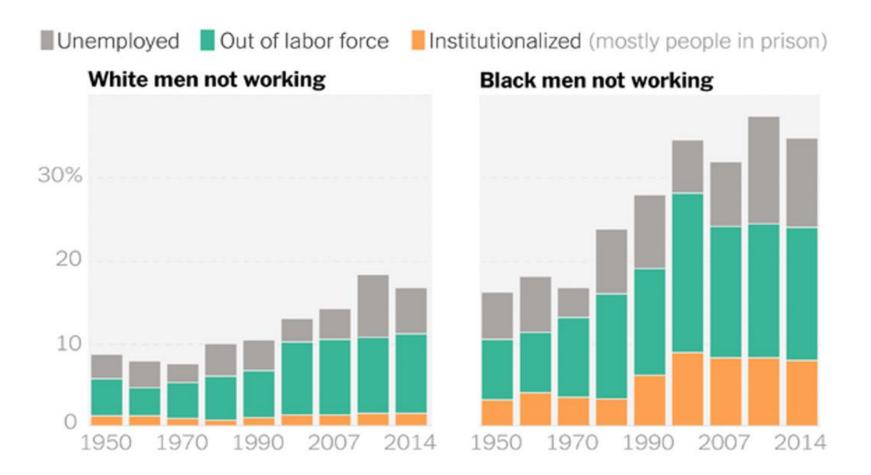
Income Gap Between Black and White Households



The Wall Street Journal

"For African-Americans, a Painful Economic Reversal of Fortune," by G. Ip, 2020 <u>https://www.wsj.com/articles/for-african-americans-a-painful-economic-reversal-of-fortune-11591176602?st=6peib0558gnq91l</u>

Equity and Justice



The New York Times

"The Enormous Black-White Wage Gap," by D. Leonhardt, 2020 <u>https://www.nytimes.com/2020/06/25/briefing/coronavirus-ahmaud-arbery-hamilton-your-thursday-briefing.html</u>

Equity and Justice

Income and Employment Gaps

The Wall Street Journal

"For African-Americans, a Painful Economic Reversal of Fortune," by G. Ip, 2020 https://www.wsj.com/articles/for-african-americans-a-painful-economic-reversal-of-fortune-

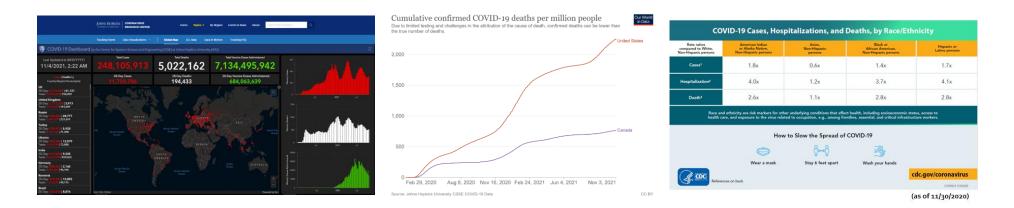
11591176602?st=6peib0558gnq91l

The New York Times

"The Enormous Black-White Wage Gap," by D. Leonhardt, 2020 <u>https://www.nytimes.com/2020/06/25/briefing/coronavirus-ahmaud-arbery-hamilton-your-thursday-briefing.html</u>

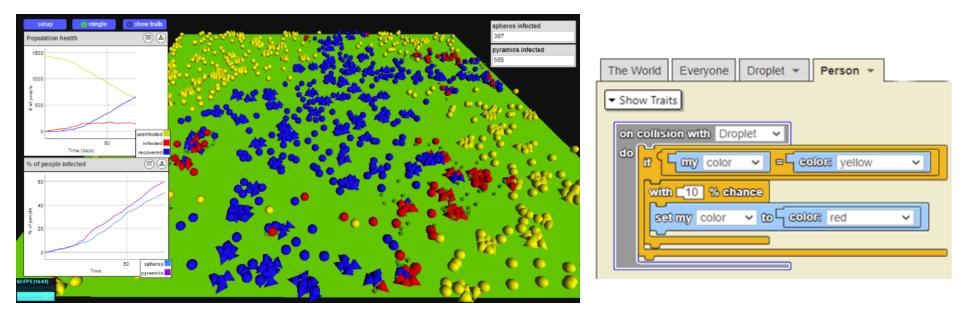
- Consider how you could use the data for your teaching.
- Enter your thoughts in the chatbox.
- Share your thought with the whole group (1-2 volunteers).

Summary: Justice-Centered Data Science



- Students analyze data about COVID-19 cases and deaths from
 Johns Hopkins University Coronavirus Resource Center and
 Our World in Data by Oxford University.
- Students observe racial and ethnic disparities in the data from the U.S. Centers for Disease Control and Prevention.

Summary: Justice-Centered Computer Science



- Using StarLogo Nova (slnova.org), students explain underlying causes for disparities in COVID-19 cases.
 - ✓ These underlying causes include the overrepresentation of racial and ethnic minorities in crowded housing and in frontline work
 - ✓ Both causes create challenges for following CDC guidance based on STEM disciplines, e.g., keep 6 feet apart and stay at home.
- Students design solutions to promote justice in society.

Instructional Framework

Our instructional framework for justice-centered STEM education:

1) addresses pressing societal challenges

 leverages convergence of multiple STEM subjects, including data science and computer science, to explain such challenges

3) centers on justice in designing solutions

Justice-Centered Design Solutions

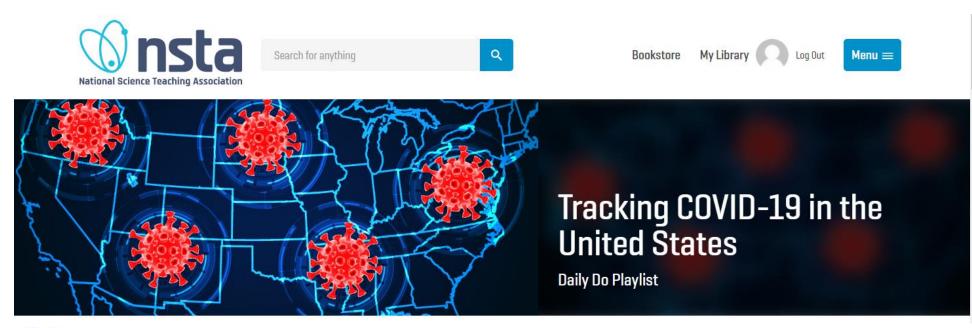
Introduce the handout for breakout rooms

https://bit.ly/Lee-CampbellHandout

Work with your colleagues in your breakout room to discuss the questions (in red) and be prepared to share your responses.

Share your thoughts with the whole group (1-2 volunteers).

https://www.nsta.org/playlist/tracking-covid-19-united-states



Playlist

Daily Do: How Can We Make Informed Decisions to Keep Ourselves and Our Communities Safe During the COVID-19 Pandemic?

In this first playlist lesson, students experience the phenomenon of the spread of COVID-19 varying among U.S. counties and use computer simulations (mathematical models) to begin to make sense of the patterns in the spread of COVID-19 they observe. Students apply their new understandings to make recommendations for their school to keep themselves, their families, and their community safe.

VIEW LESSON PLAN

Daily Do: Are There Differences in How People Are Affected by the COVID-19 Pandemic in the United States? If So, Why Are There Differences, and What Should We Do About the Disproportionate Impact of COVID-19?

In the second lesson on the playlist, students observe the phenomenon of differences in the number of COVID-19 cases and deaths by race and ethnicity in their state and in others. Students engage in science and engineering practices to explain these differences, then propose justice-centered solutions for addressing the disproportionate impact of COVID-19.

VIEW LESSON PLAN



Daily Do: What Causes the Disproportionate Impact of COVID-19 on Racial and Ethnic Minority Groups?

In the third playlist lesson, students identify and explain the causes of the disproportionate impact of COVID-19 on racial and ethnic minority groups. Then they consider why the CDC guidance for how to slow the spread of COVID-19 is necessary but insufficient to address the causes that have led to the disproportionate impact of COVID-19. Finally, they propose systemlevel solutions for addressing the disproportionate impact of COVID-19,







TI STEM Exchange

Closing Comments

Justice-Centered STEM Education



"

TI Education Technology is transforming the way teachers teach and students learn STEM (science, technology, engineering and mathematics) subjects.

Vince O'Connell

Director of School Partnerships | Texas Instruments



TI STEM Exchange







TI STEM Exchange

2022 sessions begin in February

More information and registration will be available at https://education.ti.com/en/resources/ti-stem-exchange



TI STEM Exchange Thank you!



